

TURF SEED GUIDE 2023

We all dream of a perfect lawn.

What's holding you back ?

And the second

OUR PRODUCTS

A REPART

COMPANY STREET

QS Pro Mixes

Packaged Lawn Seed

1 Track

Native Seeds

Bulk Lawn Seed

Hydraulic Mulches

Roadside & Naturalization Mixes

- JUTE IN

2

QS Pro Mixes



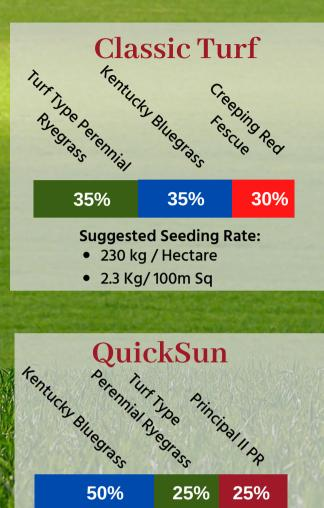
QS Pro Mixes



- RTF Rhizomatous Tall Fescue
- PR Perennial Ryegrass
- KB Kentucky Bluegrass
- CRF Creeping Red Fescue
- CF Chewings Fescue
- HF Hard Fescue
- RPR Regenerating Perennial Ryegrass
- SF Sheep's Fescue

4

Bulk Lawn Seed

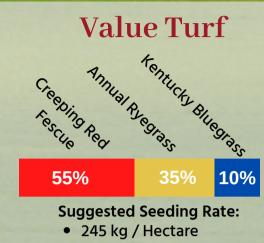


Suggested Seeding Rate:

- 240 kg / Hectare
- 2.4 Kg / 100m Sq



- 275 kg / Hectare
- 2.75 Kg/100m Sq

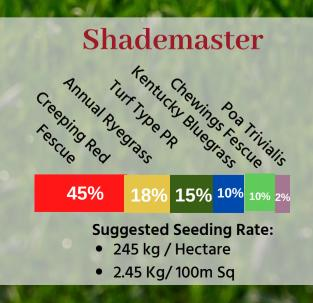


• 2.45 Kg/100m Sq



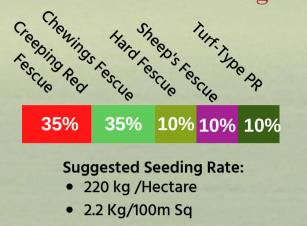
Suggested Seeding Rate:

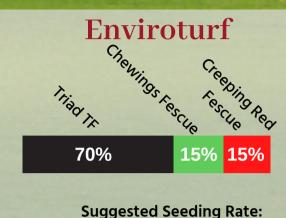
- 225 Kg / Hectare
- 2.25 Kg/100m Sq



Bulk Lawn Seed

Low Maintenance Ecograss





- 360 kg/ Hectare
- 3.6 Kg/ 100m Sq

Quality Bulk Lawn Seed Bins

Quality bulk bins are available for customers purchasing 1,000kg annualy. Bins are built with sturdy wood construction, and have three plexi-glass seed compartments. Seed colour coating is also available for easy identification.

Terms and Conditions

- Products are available in 10kg and 25kg bags
- Freight is prepaid on orders of 1000kgs or more. All other orders FOB Vaughan, Ontario. Some exceptions may apply
- Payment due on May 15th on first shipments; Net 30 days on follow-up orders O.A.C
- All products and prices are subject to availability and market changes
- Custom mixes are available on request


Packaged Lawn Seed



Classic Turf

- 35% Turf Type Perennial Ryegrass
- 35% Kentucky Bluegrass
- 30% Creeping Red Fescue


A Quality, all-purpose mixture for sun or shade that is ideal for home lawns



QuickGrass

- 60% Turf Type Perennial Ryegrass
- 20% Kentucky Bluegrass
- 20% Creeping Red Fescue

Quick Germinating grass ideal for quick repair and lawn thickening



QuickShade

- 30% Creeping Red Fescue
- 20% Principal II Perennial Ryegrass
- 20% Turf Type Perennial Ryegrass
- 20% Chewings Fescue
- 10% Kentucky Bluegrass
 Quick Germinating grass
 for a quality lawn in shady
 conditions

- 1.5 stand up bags
- Each package contains the highest quality (germination & purity) turf seeds available
- Exceeds the Canadian standard for retail seeds
- Bags are durable plastic, bilingual and printed on both sides in full colour



- 1.5kg bags are packed in balers of 10
- 500g packages of White Dutch Clover are also available

Hydraulic Mulches & Native Seed Mixtures

- CocoFlex ET-FGM
- Flexterra HP-FGM
- ProMatrix EFM
- ProGanics Dual
- ProGanics Biotic Soil Media
- BFM
- Wood, Wood with Tack

- Blend, Blend with Tack
- FlocLoc Tackifier
- BioPrime
- BioCover ADC
- CoverGrow
- 50/50 Wood/Cellulose
- Jumpstart Growth Stimulant

Custom Seed mixtures and individual species are available upon request.



Also Available:

- Cellulose Mulch
- ProPlus/Fertilizer amendments
- Sod Staples

- Native Grasses
- Wildflowers
- Cover Crops

All products & prices are subject to availability and market changes

Roadside & Naturalization Mixes

MTO Roadside

- 52% Creeping Red Fescue
- 35% Perennial Ryegrass
- 10% Kentucky Bluegrass
- 3% White Clover

Suggested Seeding Rate:

- 205 Kg / Hectare
- 20.5 Kg / 1000 sq m

Seeders Choice

- 40% Perennial Ryegrass
- 30% Kentucky Bluegrass
- 30% Creeping Red Fescue

Suggested Seeding Rate:

- 230 Kg / Hectare
- 23 Kg / 1000 sq m

Crown Vetch

- 66% Creeping Red Fescue
- 34% Coated Crown Vetch

Suggested Seeding Rate:

- 170 Kg / Hectare
- 17 Kg / 1000 sq m

Stabilizer

- 25% Tall Fescue
- 15% Perennial Ryegrass
- 15% Creeping Red Fescue
- 15% Timothy
- 10% Kentucky Bluegrass
- 10% White Clover
- 10% Birdsfoot Trefoil

Suggested Seeding Rate:

- 145 Kg / Hectare
- 14.5 Kg / 1000 sq m

Roadside & Naturalization Mixes

QS Pro Seeders Choice

- 40% Principal II PR
- 30% Aviator II KB
- 30% Ryder CRF

Suggested Seeding Rate:

- 230 Kg / Hectare
- 23 Kg / 1000 sg m

Salt Tolerant

- 35% Tall Fescue
- 25% Fults II Alkaligrass
- 15% Creeping Red Fescue
- **15% Perennial Ryegrass**
- 10% Hard Fescue

Suggested Seeding Rate:

- 205 Kg / Hectare
- 20.5 Kg / 1000 sg m

Upland Naturalization

- 15% Alfalfa
- 15% Creeping Red Fescue
- **10% Chewings Fescue**
- **10% Kentucky Bluegrass**
- **15% Perennial Ryegrass**
- 5% Sweet Clover
- 8% Meadow Fescue
- 7% Hard Fescue
- 5% Red Clover
- 5% Colonial Bentgrass
 - 5% White Clover Suggested Seeding Rate:

 - 145 Kg/Hectare 14.5 Kg/ 1000 sq m

Greenfield Alternate

- 30% Tall Fescue
- 15% Timothy
- 15% Creeping Red Fescue
- 10% White Clover
- 10% Perennial Ryegrass
- 10% Kentucky Bluegrass
- 10% Chewings Fescue

Suggested Seeding Rate:

- 170 Kg/Hectare
- 17 Kg/1000 sq m



Quality Seeds

N IT DI

AUTOSTACK

Useful Calculations

AUTOSTAC

- 1 Acre = 43,560 Ft² 1 Acre = 4,046.86 m² 1 Acre = 0.4047 Hectares 1 Kg = 2.2046 Pounds
- $1 \text{ Ft}^2 = 0.09 \text{ m}^2$

Toll Free: 1-877-856-7333 Phone: 905-856-7333 Fax: 905-856-7509