# TURFSED PRODUCT GUIDE

2025



### Benefits of Quality Seeds Turf for Diverse Professions:

### Landscapers

Robust growth, stunning aesthetics, and low-maintenance turf that impresses your clients.

### Landscape Architects

Unleash creative possibilities with a diverse selection of seeds, expertly tailored to support unique designs—from tranquil urban retreats to expansive park landscapes.



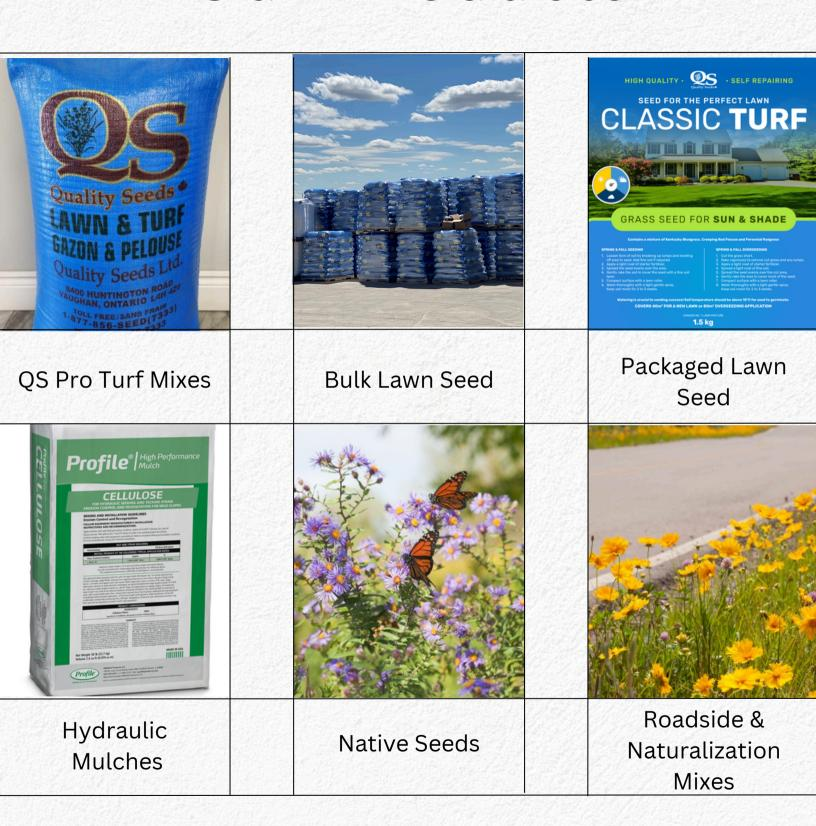
### Municipalities

Durable and eco-friendly options that thrive in public spaces with heavy foot traffic, minimizing upkeep costs.

# Turf Dealers & Distributors

Consistently high-quality seeds that maintain your reputation for excellence.

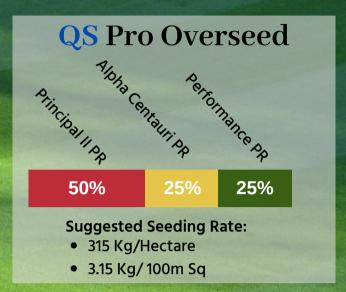
# Our Products

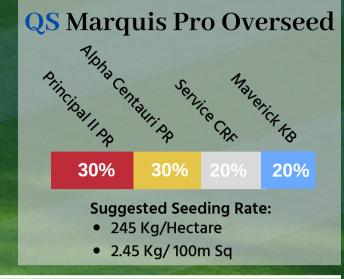


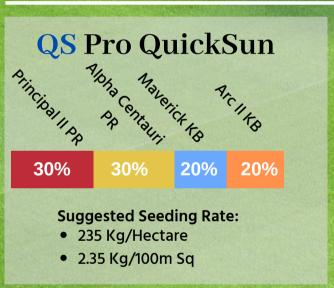
Innovation, Growth, Success – And So Much More!

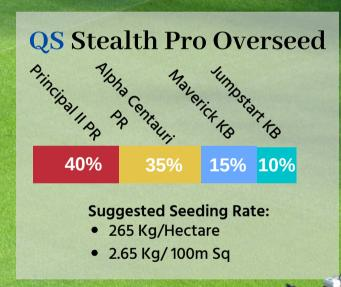
## **QS** Pro Turf Mixes

The ultimate selection for turf blends

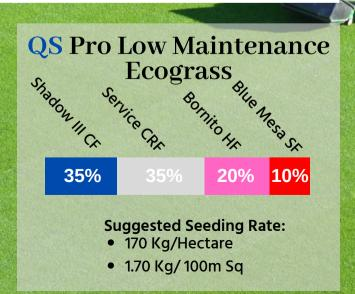






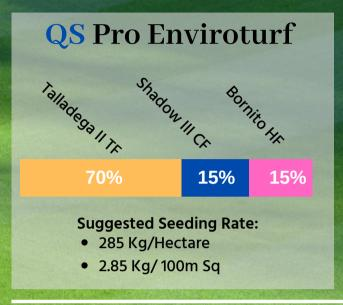


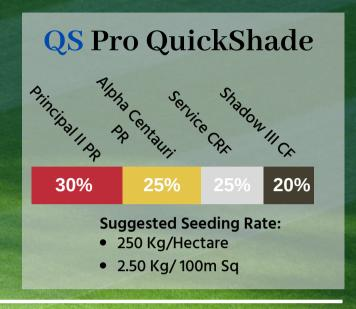




# QS Pro Turf Mixes

The ultimate selection for turf blends









### Legend

- RTF Rhizomatous Tall Fescue
- PR Perennial Ryegrass
- KB Kentucky Bluegrass
- CRF Creeping Red Fescue
- CF Chewings Fescue
- HF Hard Fescue
- RPR Regenerating Perennial Ryegrass
- SF Sheep's Fescue

### Bulk Lawn Seed

Maximize quantity while maintaining quality

### **Classic Turf**

Turr Type Perennial Street, Sche Red 35% 35% 30%

### **Suggested Seeding Rate:**

- 200 kg / Hectare
- 2.0 Kg/100m Sq

### QuickSun

Kentucky Bluegrass Principal II Ph

50% 25% 25%

### **Suggested Seeding Rate:**

- 215 kg / Hectare
- 2.15 Kg / 100m Sq

### Value Turf

Creeping Recy Stass

55%

Kentucky Bluegrass

10%

### **Suggested Seeding Rate:**

- 215 kg / Hectare
- 2.15 Kg/100m Sq

### Elite Estate

Maverick Service CAX DA Centally;

40%

35%

25%

### **Suggested Seeding Rate:**

- 185 Kg / Hectare
- 1.85 Kg/100m Sq

### QuickShade

Creeping Red II pp Sche pp 1885

30% 20% 20% 20% 10%

### **Suggested Seeding Rate:**

- 220 kg / Hectare
- 2.2 Kg/100m Sq

### Shademaster

Creeping Regrass Page Stass Cue Regrass 1000 1000 200

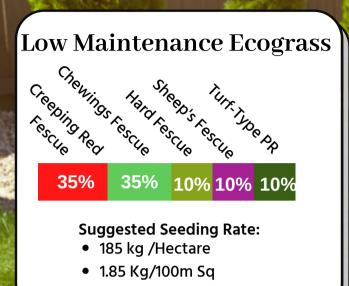
45% 18% 15% 10% 10% 2%

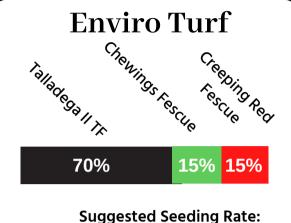
### **Suggested Seeding Rate:**

- 210 kg / Hectare
- 2.10 Kg/100m Sq

# Bulk Lawn Seed

Maximize quantity while maintaining quality





• 285 kg/ Hectare

2.85 Kg/100m Sq

### **Quality Bulk Lawn Seed Bins**

Quality bulk bins are available for customers purchasing 1,000kg annually. Bins are built with sturdy wood construction, and have three plexi-glass seed compartments. Seed colour coating is also available for easy identification.

### **Terms and Conditions**

- Products are available in 10kg and 25kg bags
- Freight is prepaid on orders of 1000kgs or more. All other orders FOB Vaughan, Ontario. Some exceptions may apply
- All products and prices are subject to availability and market changes
- Custom mixes are available on request

# Packaged Lawn Seed



- 35% Turf Type Perennial Ryegrass
- · 35% Kentucky Bluegrass
- 30% Creeping Red Fescue



- 35% Creeping Red Fescue
- 35% Chewings Fescue
- 10% Hard Fescue
- 10% Sheeps Fescue
- 10% Perennial Ryegrass



- 60% Turf Type Perennial Ryegrass
- · 20% Kentucky Bluegrass
- 20% Creeping Red Fescue



- 30% Creeping Red Fescue
- 20% Principal II Perennial Ryegrass
- 20% Turf Type Perennial Ryegrass
- 20% Chewings Fescue
- 10% Kentucky Bluegrass

- 1.5 stand up bags
- Each package contains the highest quality (germination & purity) turf seeds available
- Exceeds the Canadian standard for retail seeds
- Bags are durable plastic, bilingual and printed on both sides in full colour
- 1.5kg bags are packed in balers of 10
- 500g packages of White Dutch Clover are also available

# Hydraulic Mulches

Transforming landscapes with innovative solutions

- AquaGel
- BioCover
- BioPrime
- Blend, Blend with Tack
- Cellulose Mulch
- CocoFlex ET-GFM
- CoverGrow
- Flexterra HP+FGM
- FlocLoc Tackifier

- Futerra TRM
- JumpStart
- Neutra Lime Dry
- NeutraLime Liquid
- Proganics Biotic Soil Media
- Proganics Dual
- ProMatrix EFM
- Tacking Agent 3
- Wood, Wood with Tack
  - 50/50 Wood/Cellulose

### Also Available

- Cover Crops
- Native Seeds
- Wildflower Seeds
- Sod Staples
- Fertilizer

BOYE
Hydroseeders & Parts



► Custom Seed mixtures and individual species are available upon request.

# Roadside & Naturalization Mixes

### **Crown Vetch**

- 66% Creeping Red Fescue
- 34% Coated Crown Vetch

### **Suggested Seeding Rate:**

140 Kg / Hectare 14 Kg / 1000 sq m

### MTO Roadside

- 52% Creeping Red Fescue
- 35% Perennial Ryegrass
- 10% Kentucky Bluegrass
- 3% White Clover

### **Suggested Seeding Rate:**

170 Kg / Hectare 17 Kg / 1000 sg m

### **Seeders Choice**

- 40% Perennial Ryegrass
- 30% Kentucky Bluegrass
- 30% Creeping Red Fescue

### **Suggested Seeding Rate:**

210 Kg / Hectare 21Kg / 1000 sq m

### Stabilizer

- 25% Tall Fescue
- 15% Perennial Ryegrass
- 15% Creeping Red Fescue
- 15% Timothy
- 10% Kentucky Bluegrass
- 10% White Clover
- 10% Birdsfoot Trefoil

### **Suggested Seeding Rate:**

120 Kg / Hectare 12 Kg / 1000 sq m



# Roadside & Naturalization Mixes

### **QS Pro Seeders Choice**

- 40% Principal II PR
- 30% Mayerick KB
- 30% Service CRF

### **Suggested Seeding Rate:**

210 Kg / Hectare 21 Kg / 1000 sq m

### **Salt Tolerant**

- 35% Tall Fescue
- 25% Fults II Alkaligrass
- 15% Creeping Red Fescue
- 15% Perennial Ryegrass
- 10% Hard Fescue

### **Suggested Seeding Rate:**

170 Kg / Hectare 17Kg / 1000 sq m

### **Greenfield Alternate**

- 30% Tall Fescue
- 15% Timothy
- 15% Creeping Red Fescue
- 10% White Clover
- 10% Perennial Ryegrass
- 10% Kentucky Bluegrass
- 10% Chewings Fescue

### **Suggested Seeding Rate:**

135 Kg/Hectare 13.5 Kg/ 1000 sq m

### **Upland Naturalization**

- 15% Alfalfa
- 15% Creeping Red Fescue
- 10% Chewings Fescue
- 10% Kentucky Bluegrass
- 15% Perennial Ryegrass
- 5% Sweet Clover
- 8% Meadow Fescue
- 7% Hard Fescue
- 5% Red Clover
- 5% Colonial Bentgrass
- 5% White Clover

### **Suggested Seeding Rate:**

120 Kg/Hectare 12 Kg/ 1000 sq m

